USACE Dredging Program Optimization Strategies

Drew Allan Loney, PhD PE

Research Mechanical Engineer Coastal and Hydraulics Laboratory US Army Corps of Engineers

25 October 2018







Motivation

Four questions of dredging:

- 1. Where to dredge?
- 2. How much to dredge?
- 3. When to dredge?
- 4. What do I use to dredge?

Project Selection

Project Scheduling

Optimization helps USACE and its industry partners better maintain the U.S. marine transportation system

Project Selection

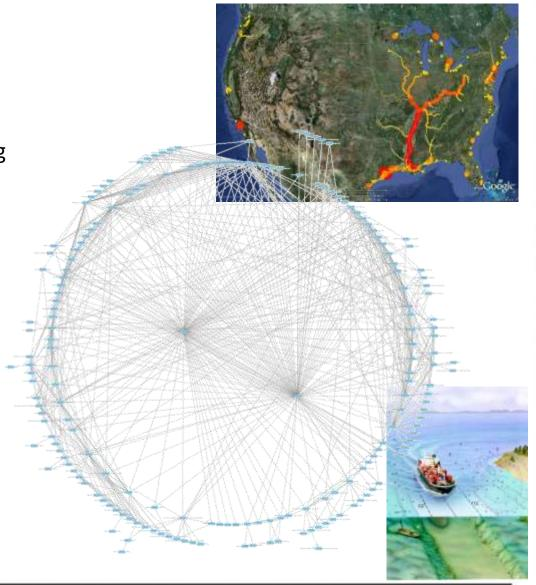
Goal: Use portfolio optimization to inform the allocation of limited resources to maintenance dredging projects nationwide

Projects

- 535 federal navigation projects included in initial treatment
- 155 with sufficient historic channel survey data available

Solutions

- Possible permutations = 10¹³⁰
- Atoms in the universe = 10⁸²



Inputs

Civil Works Identification System (CWIS)

Active Projects

Historic Project Expenditures

Relation Tables

Channel
Portfolio Tool
(CPT)

Cargo Routes by Port

Tonnages by Draft Increment e-Hydro

National Channel Framework

Maintained Depths

Project Reaches

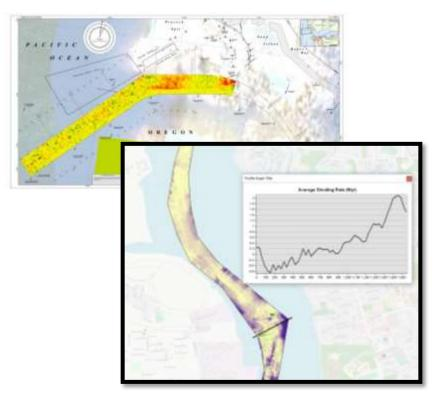
Corps Shoaling
Analysis Tool
(CSAT)

Shoaling Forecasts

Channel Prisms

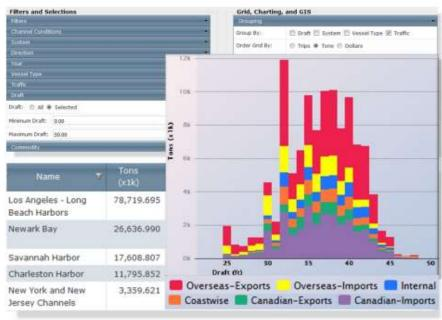
Historic Pre/Post Dredge Surveys

Inputs

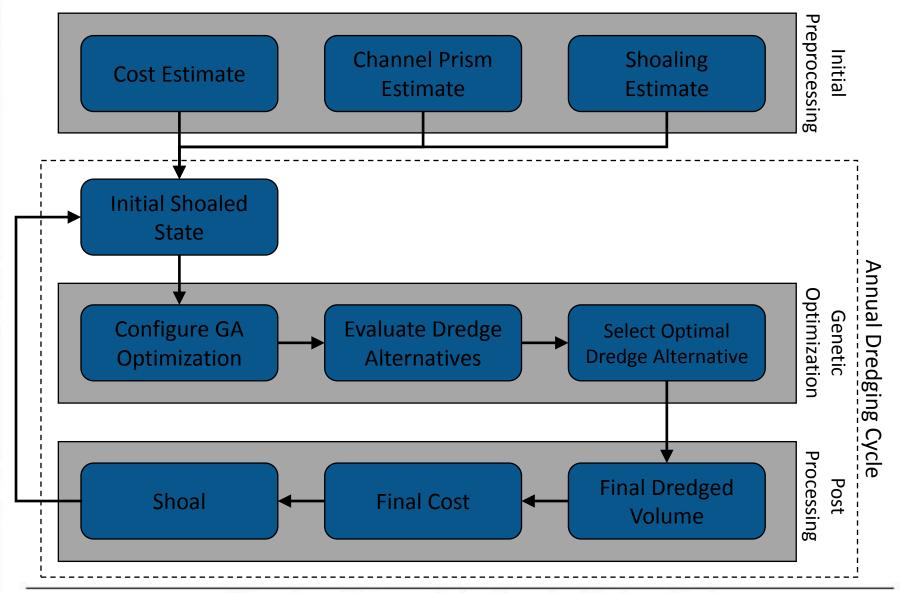


Channel Shoaling Analysis Tool (CSAT)

Channel Portfolio Tool (CPT)



Process

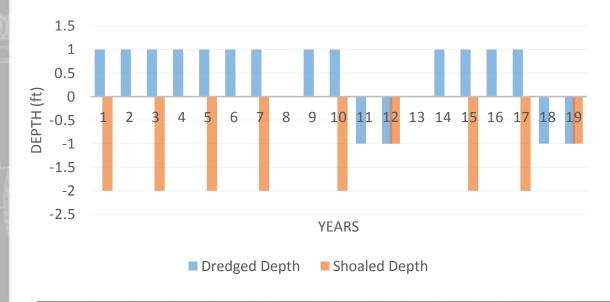


Output

Project Rankings

- Disrupted tonnages
- Shoaled depths
- Shoaled volumes
- Cost

Project	Cost	Volume (CY)
А	\$10,000,000	3,000,000
В	\$8,500,000	1,000,000
С	\$3,000,000	500,000
D	\$1,000,000	100,000



Forecasts

- Project dredge frequency
- Project shoaling rate
- Dredge cycles


Project Scheduling

Goal

Determine optimal sequencing and assignment of dredging fleet assets to project portfolio, while complying with seasonal work restrictions.

Prior Applications

- West Coast Hopper Fleet since FY15
- South Atlantic Division Regional Sediment Management Mega-Pilot
- USACE Hopper Fleet Recapitalization Report



Project Scheduling

Inputs

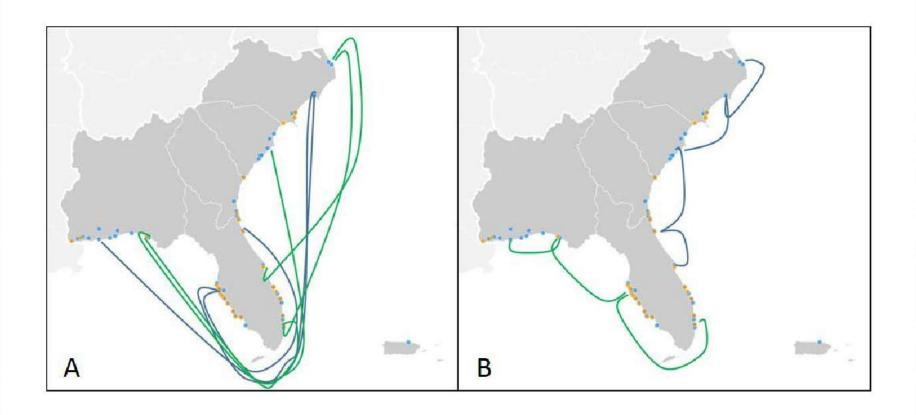
- Dredge fleet configuration (number, types)
- Dredging requirements (CY, available budget)
- Historic production rates and unit costs at each project
- Environmental and/or seasonal work restrictions
- Distance matrix

Outputs

- Dredge assignments
- Optimal sequencing of work
- Inferred groupings of projects for potential regional contract mechanisms

Project	Vessel	Start	Duration	End
Wilmington_Various_Middl	Large_Hopper_1	1-Oct-16	13	14-Oct-16
Savannah_0_24_ODMDS	Large_Hopper_1	31-Oct-16	5	5-Nov-16
Savannah_08_60B_CDMDS	Large_Hopper_1	30-Nov-16	17	17-Dec-16
Savannah_08_60B_neurshor	Large_Hopper_1	17-Dec-16	4	21-Dec-16
Charleston_Entrance	Large_Hopper_1	22-Dec-16	25	16-Jan-17
Kings_Bay_Beach_Quality	Large_Hopper_1	17-Jan-17	4	21-Jan-17
Kings_Bay_Nearshore_Qual	Large_Hopper_1	22-Jan-17	6	28-Jan-17
Morehead City Ranges CB.	Large_Hopper_1	30-Jan-17	19	18-Feb-17
Port_Everglades_Mgmt_Qui	Large_Hopper_3	1-Oct-16	6	7-Oct-16
Jax_Harbor_Nearshore_Qua	Large_Hopper_3	8-Oct-16	5	13-Oct-16
Mobile_Bar_to_Sand_Island	Large_Hopper_3	19-Oct-16	15	3-Nov-16
Mobile_River_to_ODMDS	Large_Hopper_3	4-Nov-16	5	9-Nov-16
Gulfport_Bar_Channel_to_L	Large_Hopper_3	10-Nov-16	3	13-Nov-16
Gulfport_Channel_to_ODMI	Large_Hopper_3	14-Nov-16	63	16-Jan-17
Jax_Harbor_Mgmt_Quality	Large_Hopper_3	22-Jan-17	7	29-Jan-17
Morehead City Range A	Large Hopper 3	1-Feb-17	6	7-Feb-1
Town_Creek_Inner	Medium_Hopper_1	1-Oct-16	3	4-Oct-16
Wilmington_Baldhead_Shor	Medium_Hopper_1	5-Oct-16	21	26-Oct-18
Gulfport_Anchorage_Basin_	Medium_Hopper_1	2-Nov-16	64	5-Jan-1
Pascagoula_Bar_to_ODMDS	Medium_Hopper_1	6-Jan-17	23	29-Jan-1
Mobile_Bay_to_ODMDS	Medium_Hopper_3	1-Oct-16	134	12-Feb-1
Pensacola Inner Harbor Ch	Medium Hopper 3	13-Feb-17	3	16-Feb-1

Output



Summary

Four questions of dredging:

- 1. Where to dredge?
- 2. How much to dredge?
- 3. When to dredge?
- 4. What do I use to dredge?

Project Selection

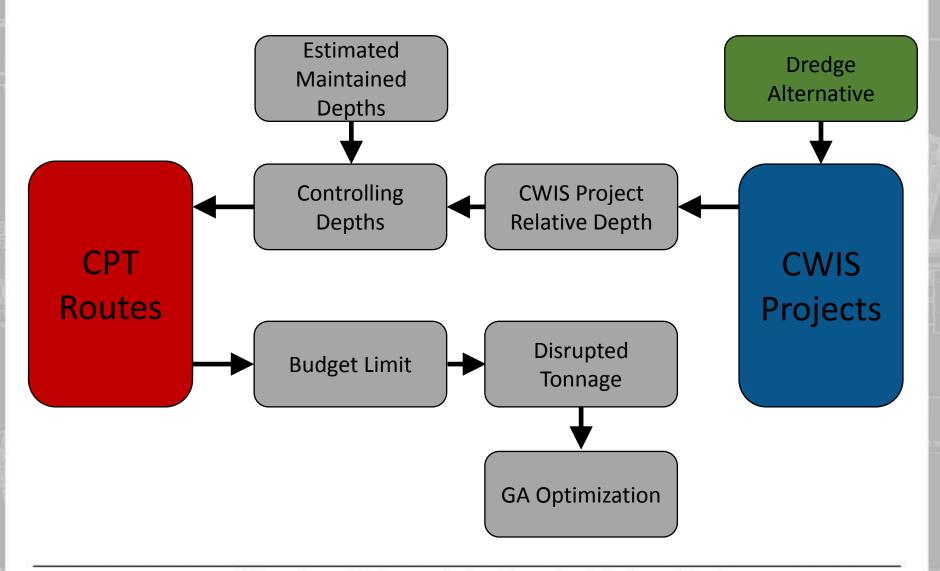
Project Scheduling

Questions?

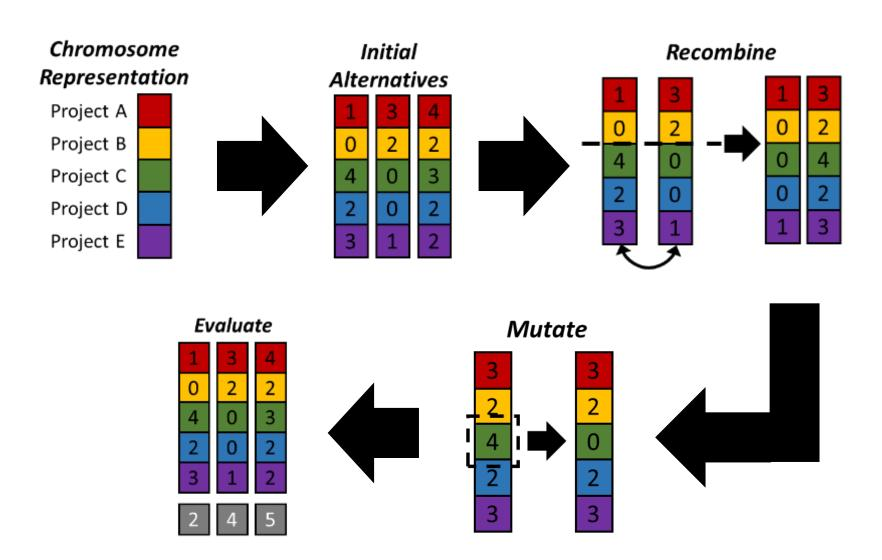
Drew Allan Loney, PhD PE drew.a.loney@usace.army.mil (601)634-3490

Ned Mitchell, PhD kenneth.n.mitchell@usace.army.mil (601)529-9005

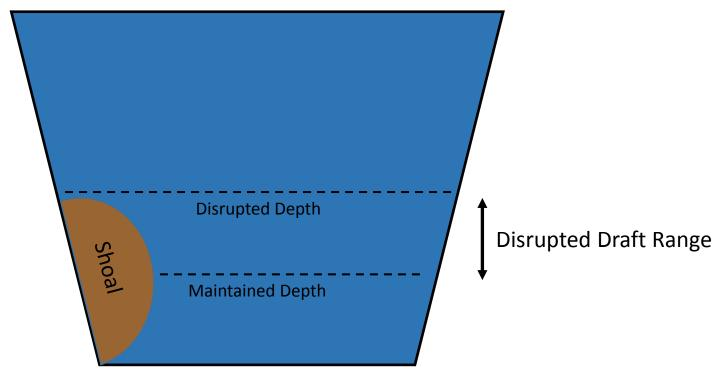
Alternative Evaluation



Genetic Optimization



Shoaling Process



Draft (ft)	Passing Tonnage	Disrupted Tonnage
15	10	30
16	20	20
17	30	10
18	40	0
19	40	0