


DREDGING SUMMIT & EXPO '17

Full-Depth, Bottom-Sealed Filter Barriers and Their Place in Comparison with Other Means of Sediment / Turbidity Control in Dredging Projects

A.J. McCusker, J. Johnson, M. Hamlin and C. Guelke





WHAT DO YOU DO FOR SEDIMENT CONTROL IF...

You are Designing a Remedial Action for Contaminated Sediment Removal at a former MGP Site along the shore of a southern Maine Harbor?

And, the contaminated sediment extends to both the intertidal and shallow subtidal zones.

Also, by the Way:

- Depth ranges to 35 ft & Tides range to ~14 ft
- The narrow navigation channel is less than 150 ft away and tugs pass and oil tankers pass by regularly



• There is a winter flounder protection season



OR, WHAT IF...

- You are Designing a Tidal Creek Habitat Creation Project through a Fine-Sediment Marsh and Opening into a Canal off of a Marine National Park in southeastern Florida?
- And, the National Park doesn't allow <u>any</u> (measurable) increase in turbidity (e.g., <1 ntu) into the Bay.

Also, by the Way:

- Clay Particles Extremely Dispersible, Uncannily So
- High Flows Sudden and Significant when the canal berm is breached after the creeks are constructed
- There will be three creeks! And,
 - There are likely to be crocodiles!





OR, HOW ABOUT IF...

You are Responsible for Design of a Remedial Action to Remove Contaminated Sediment from within a Sheet-Pile Enclosed Large Vessel Dry Dock in a British Columbia Harbor?

The Area Outside the SPW has previously been remediated so Contaminated Sediment Release is Not an Option

- Existing SPW to Low Tide Height Only
- Design Challenges:
 - Wall-Top Design
 - High Flows
 - Filtration Effectiveness





AND, FINALLY, HOW ABOUT IF...

You are designing a project to include demolition of large concrete bridge piers and dredging in a Southern California tidal harbor with a 78 ft channel to be maintained between two of the piers?

And constraints include:

- Stringent Water Quality Objectives
- Urgency to quickly obtain regulatory approvals and implement approved turbidity control so the demolition can proceed



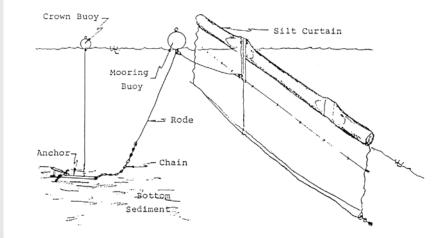


FOR YOUR FOUR PROJECTS, WHAT ARE YOUR CONTAINMENT OPTIONS FOR SUSPENDED SEDIMENT?

- SILT CURTAINS?
- SHEET PILE WALLS/COFFERDAMS?
- "OTHER"?

ARE BOTTOM-SEALED FILTER BARRIERS AN OPTION?







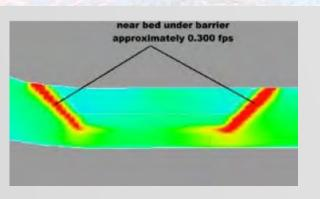


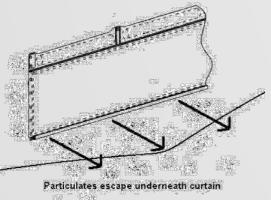
WHAT IS BOTTOM-SEALED FILTER BARRIER TECHNOLOGY?

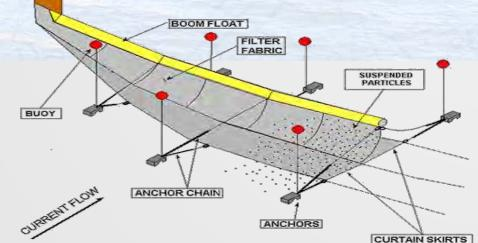
- Floating filtering curtain that includes seal to the bottom and completely enclosing the area of sediment disturbance
- Have been applied for various purposes since 1990s
- Recent sediment control applications in diverse circumstances have met challenges:
 - High velocity and bi-directional currents
 - Deep water
 - Large tidal ranges
 - Restrictive Water Quality Objectives



BOTTOM-SEALED FILTER BARRIER VS. SILT CURTAIN – DIFFERENCES







SILT CURTAIN

- Flotation, Curtain, Ballast
- Anchored the surface
- Generally 1+ ft from the Bottom
- Bottom can move with water flow



• Primary Issue- If water movement, particulates pass under the curtain

BOTTOM-SEALED FILTER BARRIER

- Sealed Bottom, Top and Sides
- Anchored Top and Bottom
- Durable, Able to Handle Loads
 - Curtain Geotextile Options
 - Permeable or Impermeable
 - Single- or Multi- Layered
 - Selected for Environment and Specific Control

IMPORTANT PARAMETERS FOR DESIGN

- Water Current: Velocity Magnitude, Direction, Variability
- Bottom Type and Anchoring H
- Particle Size or Volume of Suspended Sediments
- Presence of Petroleum Hydrocarbons or Other Chemicals of Concern

- Level of Performance
 Required
- Duration of Operations

42

 Concern for the Presence of Important Fish, Invertebrate or Marine Mammal Species

atel



SO, WHAT WAS SELECTED FOR THESE FOUR PROJECTS AND HOW SUCCESSFUL WAS THE SELECTED TECHNOLOGY

1. Contaminated Sediment Removal – Onshore and Near-Shore Subtidal **AMEC FW SELECTED BOTTOM SEALED BARRIER**

2. Turbidity Control System to Achieve 0 NTU Increase into Adjacent Waters AECOM RECOMMENDED BOTTOM-SEALED FILTER BARRIER

3. SPW-Mounted (Bottom-Sealed) FB
ANCHOR QEA RECOMMENDED BOTTOM-SEALED FILTER BARRIER

4. Bridge Pier Demolition and Sediment Removal

CALTRANS RECOMMENDED BOTTOM-SEALED FILTER BARRIER



CONTAMINATED SEDIMENT REMOVAL ONSHORE AND NEAR-SHORE SUBTIDAL

Voluntary Coal Tar Remediation - Site of Former MGP - Intertidal Excavation

- Substantial Savings to Costs and Schedule Over Cofferdam
- Silt Curtain was not an option due to
 - large amount of water exchange
 - strong tidal currents and vessel wave impacts
 - need for protection of spawning winter flounder
- Design Elements Included:
 - 3 Layers for Strength/Filtration, Plus Sorbent
 - Helical and Rock Anchors Secured

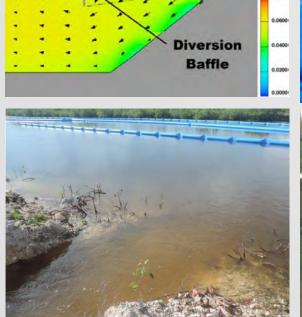


TIDAL CREEK CONSTRUCTION TO ACHIEVE 0 NTU INCREASE INTO ADJACENT WATERS

cree

DESIGN:

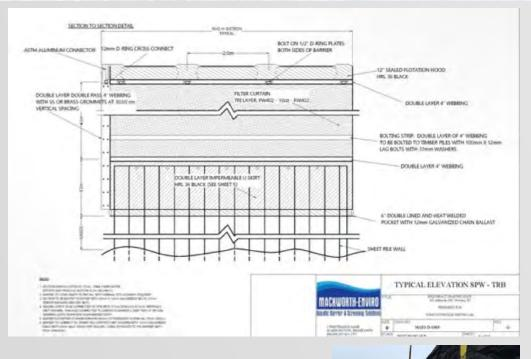
- Process included CFD Modeling, Bench Testing
- 3 BARRIERS: Diversion, Filter and Silt
- Ability to Reef, Move and Re-use








SPW-MOUNTED (BOTTOM-SEALED) FILTER BARRIER



Big Challenge!





BRIDGE PIER DEMOLITION AND SEDIMENT REMOVAL

Full-Depth Filter Barriers Installed Where SPW Infeasible and Silt Curtains Inadequate

- Urgency- Award to Initial Installation ~3-4 mos
- Design Process Included CFD Modeling
- Diver-Installed Reinforcements To Address
 Damage from Demolition Debris and Chafing
- Meeting Stringent WQ Objectives for Project





APPLICATION EVALUATION: BOTTOM-SEALED FILTER BARRIER VS. SILT CURTAIN

Conditions where project costs can go up without bottom sealing and anchoring, and where FBs may be more advantageous include:

• Dynamic Water Conditions –

SCs can require excess hours for maintenance, restoration of position or replacement due to damage

• Water Quality Performance Requirements – Sediment releases that exceed water quality performance criteria and cause operations to be suspended creates additional costs, or compromises continuity of operations, with associated issues of potential permit violations





APPLICATION EVALUATION: BOTTOM-SEALED FILTER BARRIER VS. SHEET PILE WALL



- SPW cofferdams utilized for contaminated sediment removal can provide very effective containment
- There may be a concern about releases
 from SPW removal

This may be addressable by locating the SPW away from the contaminants or sometimes addressed with Silt Curtains


 There may be too much area to contain, or the water is too deep or other factors impede the use of SPWs.



SHEET PILE WALL APPLICATION ASPECTS

- Used at many environmental dredging sites where the superior containment of SPWs relative to silt curtains has justified the substantially higher cost
- Most significant consideration is cost
- Secondary considerations
 - Impact to project schedule
 - Potential contaminant release issues during removal
- Other unforeseen issues, such as having to cut at mudline if cannot remove





BOTTOM-SEALED FILTER BARRIERS WHERE SPW INFEASIBLE OR NON-ECONOMIC

Where feasible in a location, a Bottom-Sealed FB can provide control for a project for less time and cost than a SPW.

Key Questions:

- Will the FB be adequately effective as an alternative?
- Will the FB cause any scouring or other adverse impacts that may not result from use of a SPW?
- There are few situations where a SPW could be deployed for containment that a bottom-sealed barrier cannot
 - Excessive currents, e.g. > 3 fps
 - Very toxic contaminants requiring a de-watered SPW





CONCLUSIONS

	Silt Curtains	Sheet Pile Walls	Filter Barriers
COST	Lowest	Very High	Moderate
TIME TO IMPLEMENT	Short	Very Long	Short
EFFECTIVENESS	Acceptable	Excellent	Excellent
	↓ Depending on currents and water quality goals		

- Silt curtains are effective for turbidity control and containment in limited situations
- A primary consideration with SPWs is the cost and impact to project schedules.
- Bottom-sealed FB systems can, in many circumstances, achieve the objectives of SPWs and their cost can be 70% less.





