
TAYLOR ENGINEERING, INC.

Estuarine Island Creation with Intracoastal Waterway Maintenance Dredged Material In Lake Worth Lagoon

Palm Beach County, Florida



WEDA Virtual Dredging Summit 2021



Yehya S. Siddiqui, P.E.

Presentation Outline



1. Overview

- a) Location
- b) Design & Permitting

2. Project Components

- a) Dredging
- b) Placement Area

3. Project Challenges

- a) Environmental
- b) Boat Show
- c) El Cid Historic District

4. Project Update

5. Summary



Overview – Design & Permitting



1. Project Objective

- a) Maintenance dredge to-10 ft MLLW
- b) Provide safe navigational waterway
- c) Beneficially use dredged material

2. USACE Detailed Project Report, 2011

- a) Section 107 SmallNavigation Project
- b) Recommended -18 ft MLW over 5.2 miles





Taylor Engineering, Inc. | 3

Overview – Design & Permitting



3. Permitting Timeline

- a) Permit application: February 2017
- b) Final permits & licenses received: March 2017 (FDEP) and October 2017 (USACE)
- c) Permit modifications: 1

4. Utility Coordination

- a) 2016 Morgan & Eklund Bathymetric
 Magnetometer, Seismic, and Side Scan Sonar Survey
- b) 2018 Morgan & Eklund and Industrial Divers Diver Investigation Survey of Potential Buried Utilities



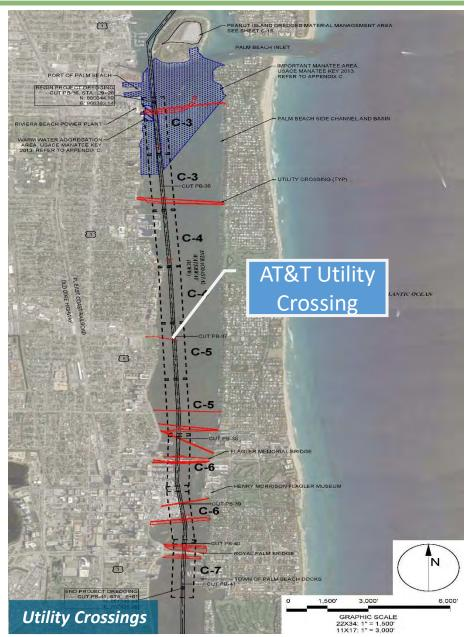


Overview – Design & Permitting



1. Utility Coordination

- a) 32 identified submerged utility crossings
- b) 1 utility crossing within maintenance dredging template
- c) AT&T utility line
 - FIND-AT&T Removal Agreement, August 2018
 - Decommissioned,November 2018
 - Removed, December2018






- Contractor: Orion Marine Construction
- **2. Contracted Price:** \$4,294,500
- 3. Schedule:
 - a) Contract award: 10/19/2018
 - b) NTP: 11/22/2018
 - c) Utilities cleared: 12/2018
 - d) Contract time: 270 days from NTP, 24-7 Operation
 - Dredging: May March 2019
 - Required contract completion: July -2019







Taylor Engineering, Inc. | 6



3. Dredge Volume: 85,000 cubic yards to -12 feet MLLW (project depth plus two feet overdepth dredging)

4.

Plant	Specifics	Dimensions
		(l x w x draft) ft
Dredge 1702	Non propelled barge	170 x 52 x 6
2508	Tender Pushboat	25 x 10 x 4
Royal Engineer	Tugboat	60'6"x 22'2"x 8'3" (max)
Island Fox	Tugboat	56'6"x 22'x 8'
Scow 1	Non propelled barge	260 x 52.5 x variable
Scow 2	Non propelled barge	260 x 52.5 x variable
Barge 1250	Deck Barge Offloader	160 x 52 x 4
Ramp barge	Ramp Barge	60 x 30 x 2.5
Dr. Hook	Survey/Crew boat	24 x 8 x 2.5

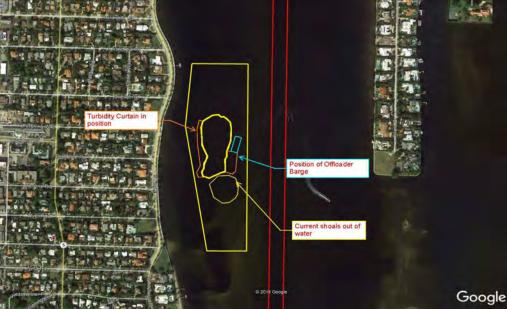
5. Production:

a) 1,300 cubic yards/day












5. Weathered limestone



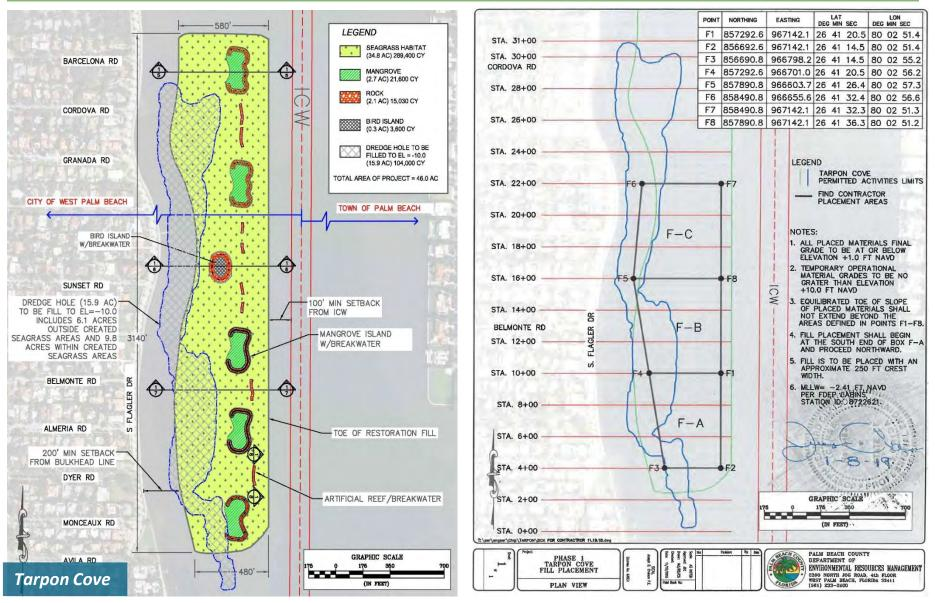






Project Components – Placement Area





Project Components – Placement Area





Project Components – Placement Area









Taylor Engineering, Inc. | 12

Project Challenges



1. Environmental

- a) IMA
- b) WWAA
- c) November 15 March 31

2. Boat Show

- a) March 15 April 12
- b) Maintenance of Marine Traffic


3. El Cid Historic District

- a) Noise
- b) Lighting
- c) Parking



Project Challenges – Boat Show





Project Challenges – El Cid Historic District









Project Challenges – El Cid Historic District





Project Update






Project Update



December 2020



Summary – Teamwork!

















